

# 

### ENERGY MARKETS OVERVIEW OF TÜRKİYE

TAHA MELİ ARVAS

CEO - EPÍAS

April 25, 2024

EPIAS



## ENERGY MARKETS DEVELOPMENT PROCESS AND EPİAŞ

Electricity Market Law No. 4628 was published.

- The Natural Gas Market Law No. 4646 was published.
- Establishment of EMRA

 The Temporary Balancing and Settlement Regulation was published.

## '06

- The Balancing Power Market Mechanism Phase 1 was put into force.
- Market Financial
  Settlement Center
  (PMUM) was
  established within
  TEİAŞ.
- The settlement of the imbalances for the night, day and peak periods was activated

## EPIAȘ

'09

- The Day Ahead
  Planning Mechanism
  was activated.
- Hourly pricing and settlement started.

11


• The Day-Ahead Market Mechanism was activated.

 The Collateral and Advance Payment Mechanism was activated.

The Renewable Energy
 Resources Support
 Mechanism (RERM)
 was activated.

'13

With the Electricity
 Market Law No. 6446,
 the establishment of
 EPİAŞ was concluded.



## ENERGY MARKETS DEVELOPMENT PROCESS AND EPIAŞ 617 8

EPIAŞ was established subject to the Electricity Market Law No. 6446, Turkish **Commercial Code** No. 6102 and private law provisions.

- Intraday Market (IDM) was opened.
- EPIAŞ obtained Market Operation License.

Market activities were transferred from PMUM to **EPIAS** 

### • The Transparency Platform was made available to the participants and the public.

6

- The new Day Ahead Market (DAM) software was launched.
- Eligible Consumer **Portal was** operated.

 Organized Wholesale Natural Gas Market (SGM) Regulation has been published.

 Organized Wholesale Spot Natural Gas Market (SGM) was opened.

• EPİAŞ mobile application was launched.

 $^{\prime}10$ 

• The law amendment allowing the Power Futures Market (PFM) to be operated by EXISThas been published.

• The Natural Gas Market was opened for weekly products.

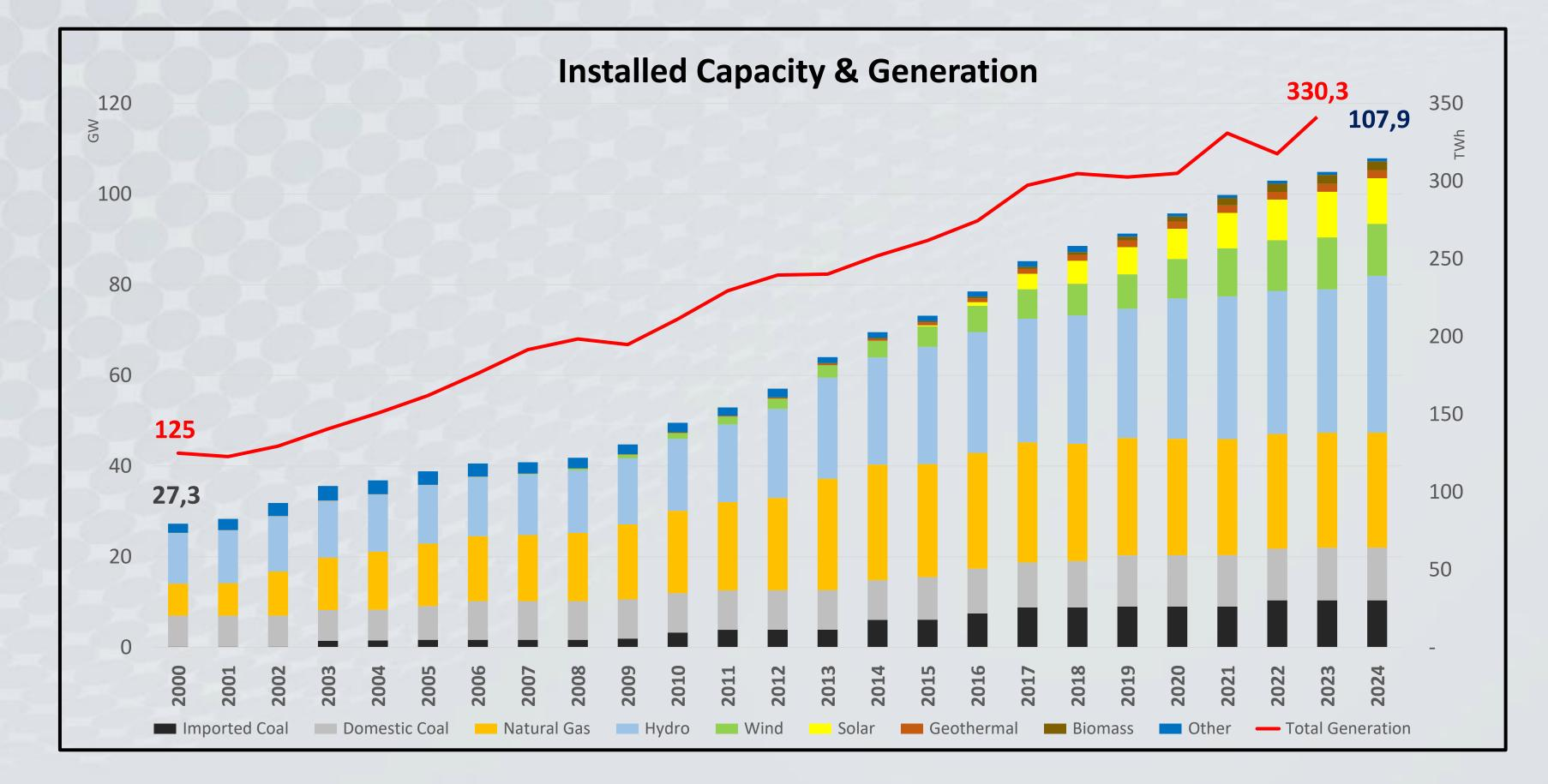
'20

Start of Power **Futures Market** (PFM).

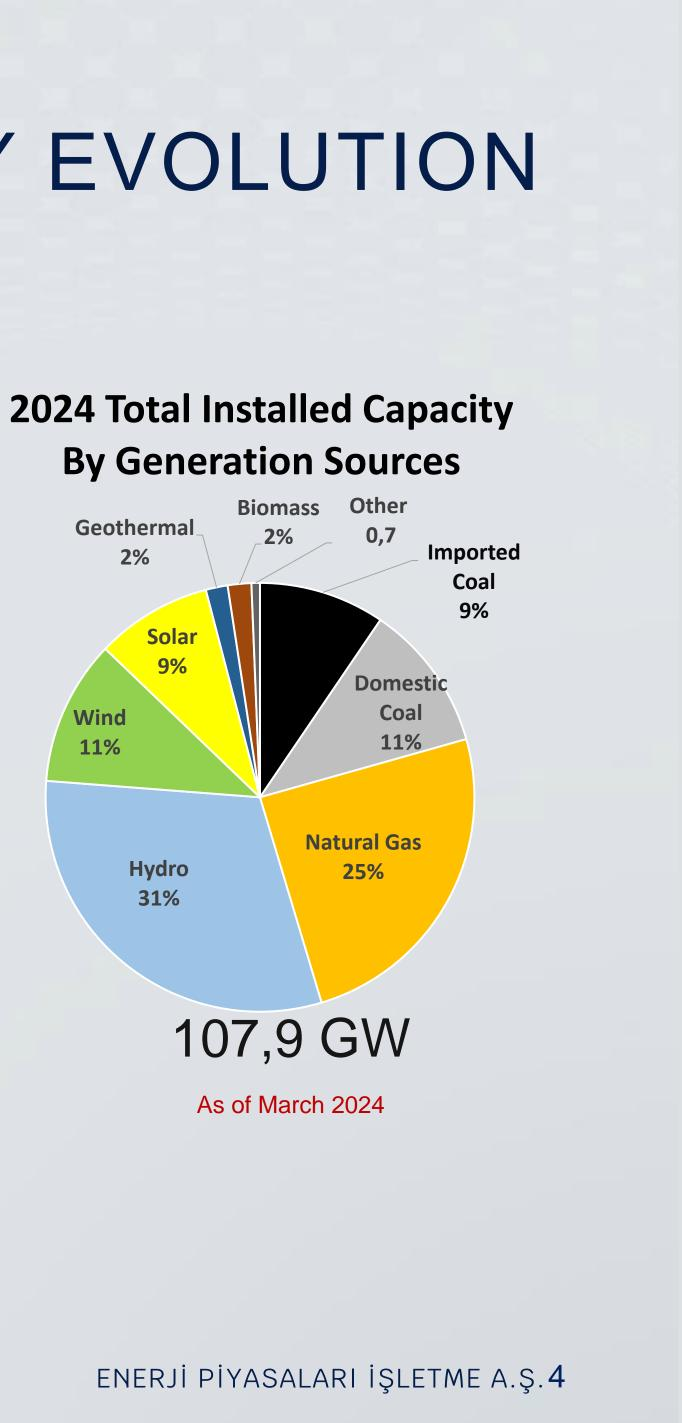
- Start of Renewable **Energy Resource** Guarantee (YEK-G) System and Market.
- **Start of Gas Futures** Market.
- Transparency Platform 2.0 has gone live



## TÜRKIYE'S INSTALLED POWER CAPACITY EVOLUTION

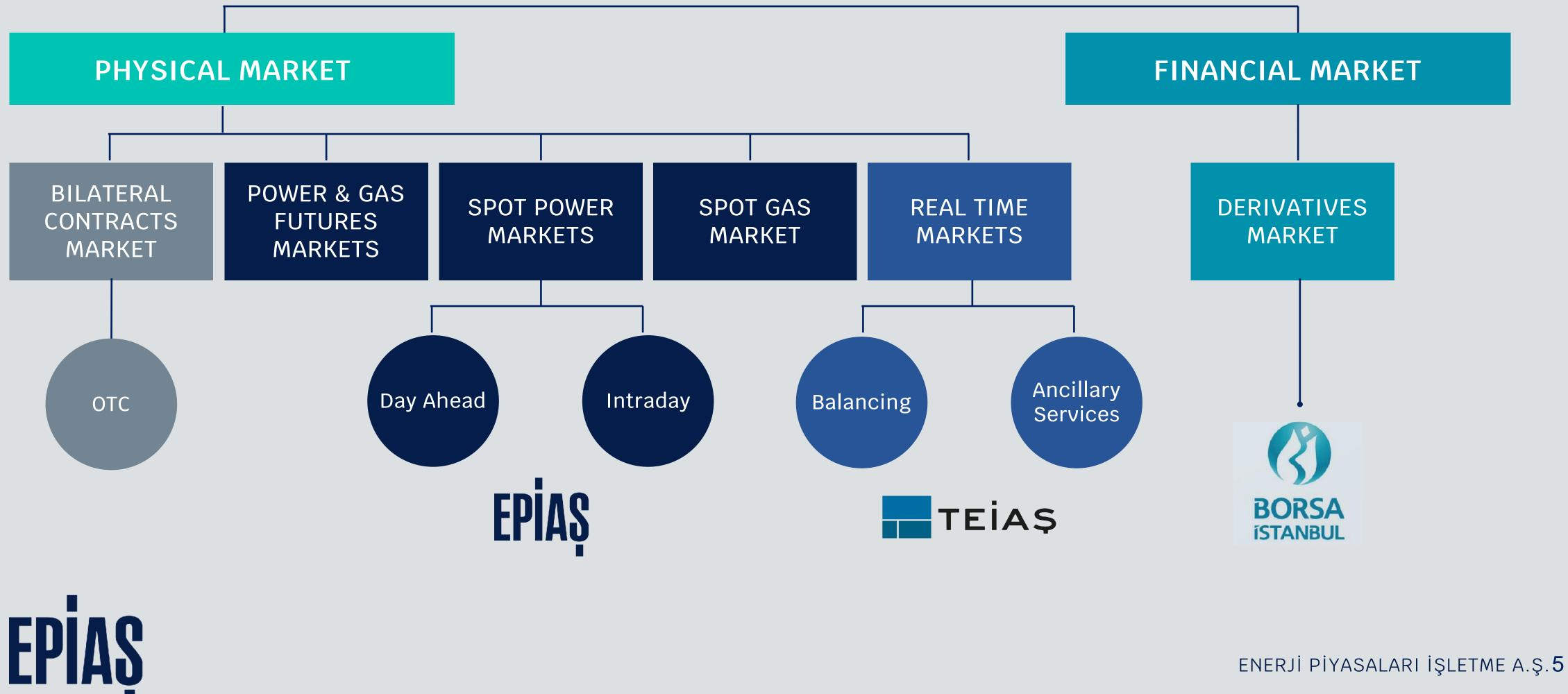


EPIAS



## WHOLESALE ENERGY MARKETS

1.553 Power Market Participants 55 Gas Market Participants





## TÜRKİYE'S 2023 POWER OUTLOOK

90,7€/MWh

Annual Average Day Ahead Market Price 32,70 Billion € Annual Total Day Ahead Financial Trade Volume (Price)

1553 Number of Participants

**EPIAS** 

### 330,3 TWh

Annual Total Generation Volume

### 189,65 TWh

Annual Total Day Ahead Market Trade Volume (Amount)


### 

### 18,63 TWh

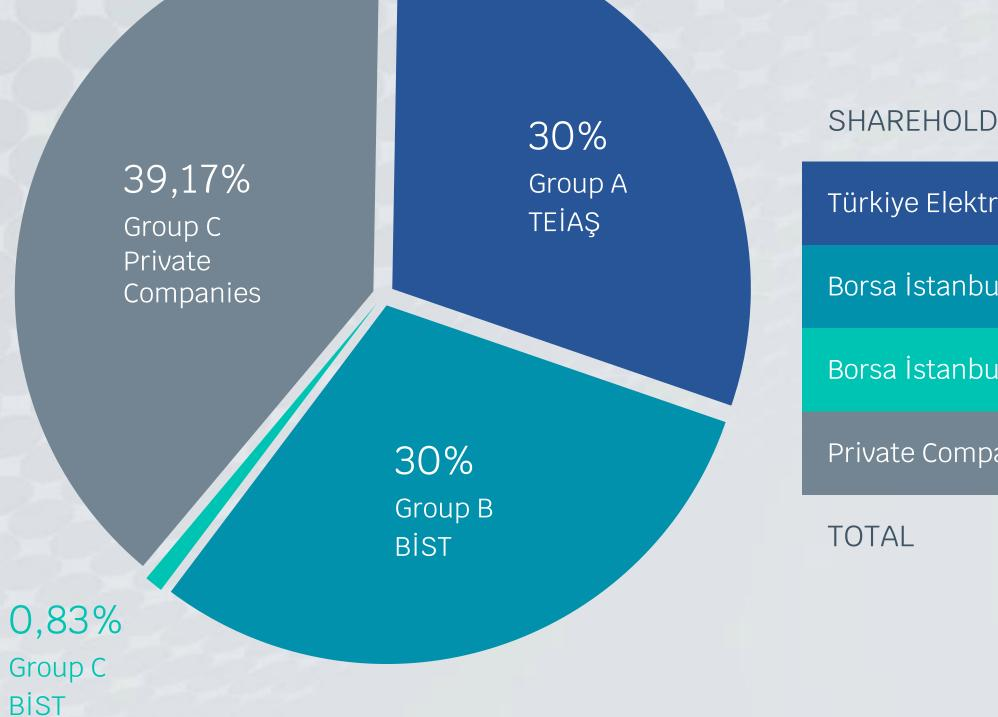
Annual Total Intraday Market Trade Volume (Amount)

### 3,15 Billion €

Annual Total Intraday Financial Trade Volume (Price)



## SHAREHOLDER STRUCTURE

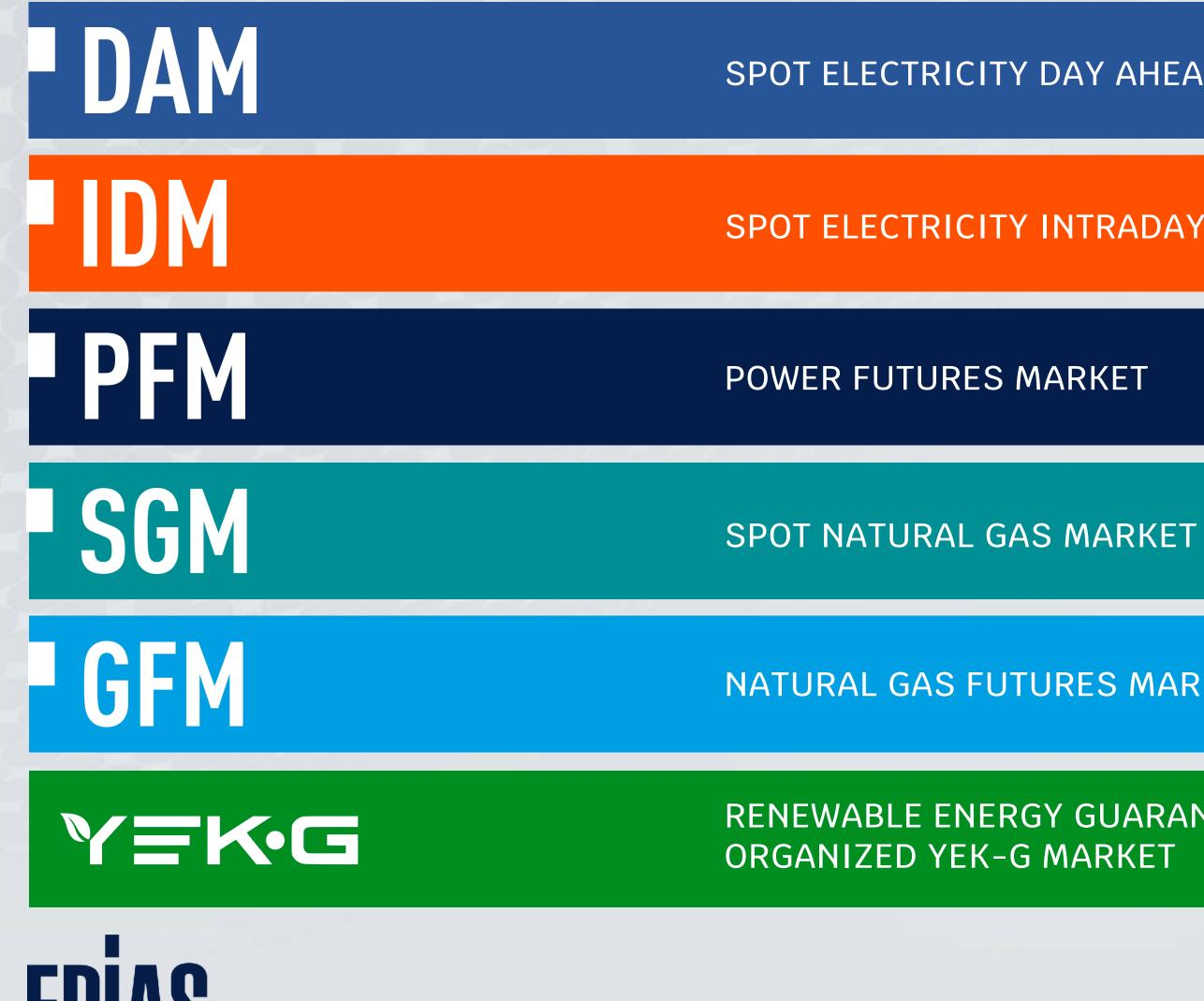




DERS	GROUP	SHARE QUANTITY	SHARE AMOUNT( <b>1</b> )	PERCENTA (%)
trik İletim A.Ş. (TEİAŞ)	А	18.471.831	18.471.831	30,00
oul A.Ş. (BİST)	В	18.471.831	18.471.831	30,00
oul A.Ş. (BİST)	С	511.590	511.590	0,83
panies	С	24.117.518	24.117.518	39,17
		61.572.770	61.572.770	100,00









SPOT ELECTRICITY DAY AHEAD MARKET

SPOT ELECTRICITY INTRADAY MARKET

NATURAL GAS FUTURES MARKET


RENEWABLE ENERGY GUARANTEES OF ORIGIN SYSTEM





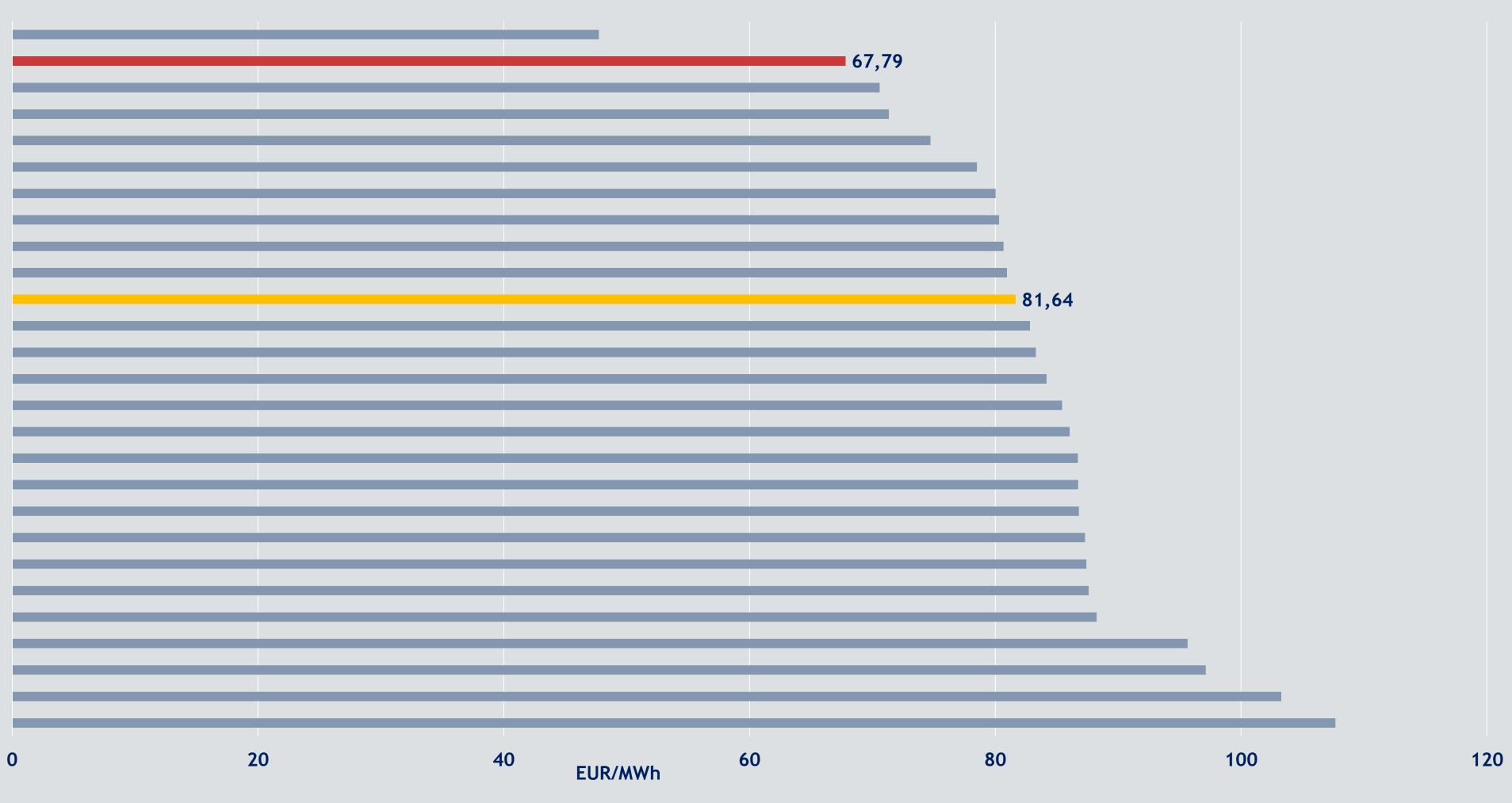






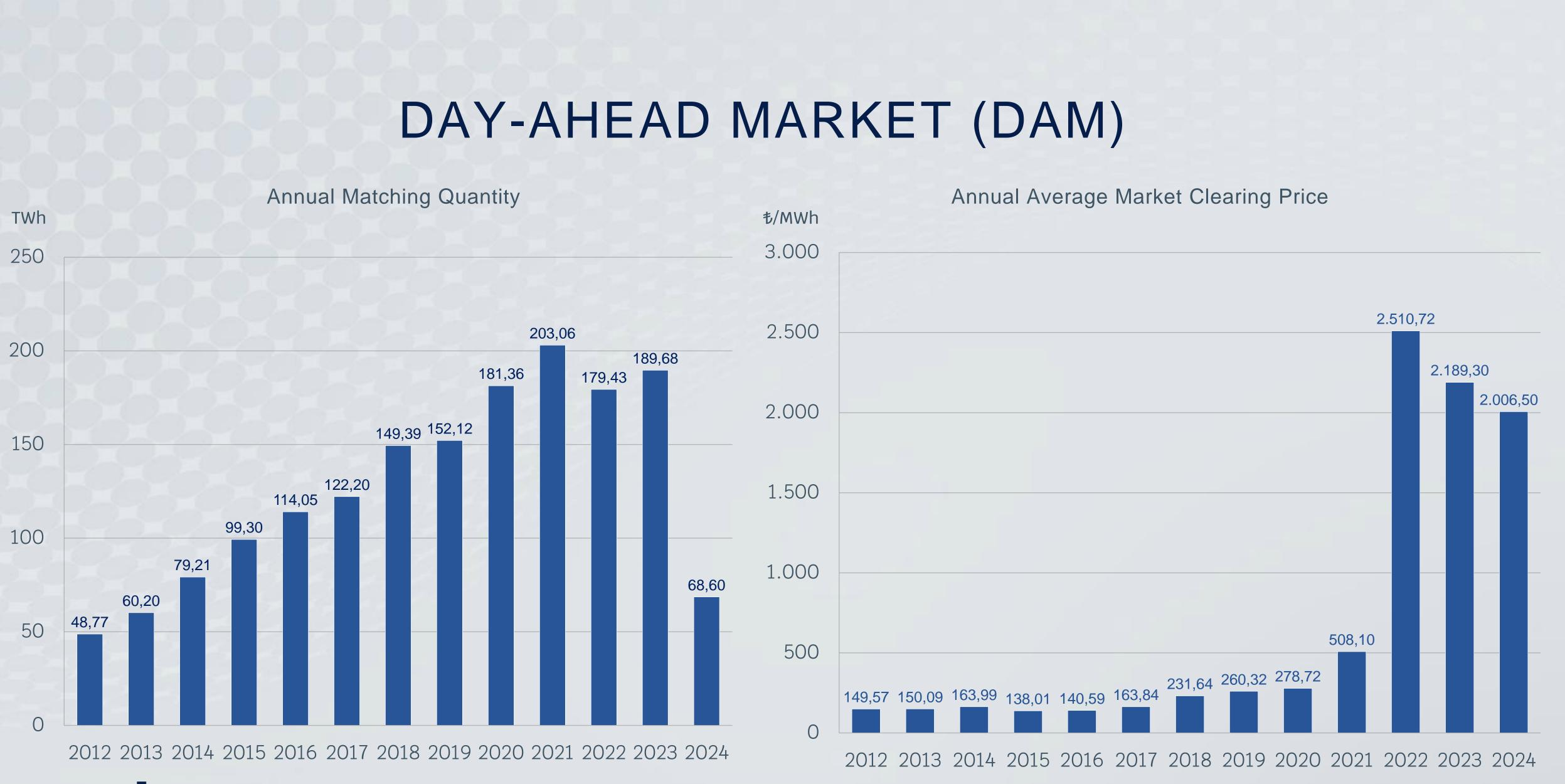
## AVERAGE MARKET CLEARING PRICE (EUR/MWh)

Nord Pool\* (NO,SE,DK,FI,EE,LV) EPİAŞ (Türkiye) Omel Es (Spain) Omel Pt (Portugal) EPEX FR (France) EPEX BE (Belgium) APX (Holland) EXAA DE (Germany) Germany (Germany) Phelix (Germany) European Average EXAA AT (Austria) Austria (Austria) OTE CZ (Czechia) South Pool (Slovenia) CROPEX (Crotia) Swissix (Switzerland) SEEPEX (Serbia) OKTE (Slovakia) N2EX (UK) IBEX (Bulgaria) OPCOM (Romania) HUPX (Hungary) LAGIE (Greece) Poland (Poland) SEMO (Ireland) GME (Italy)





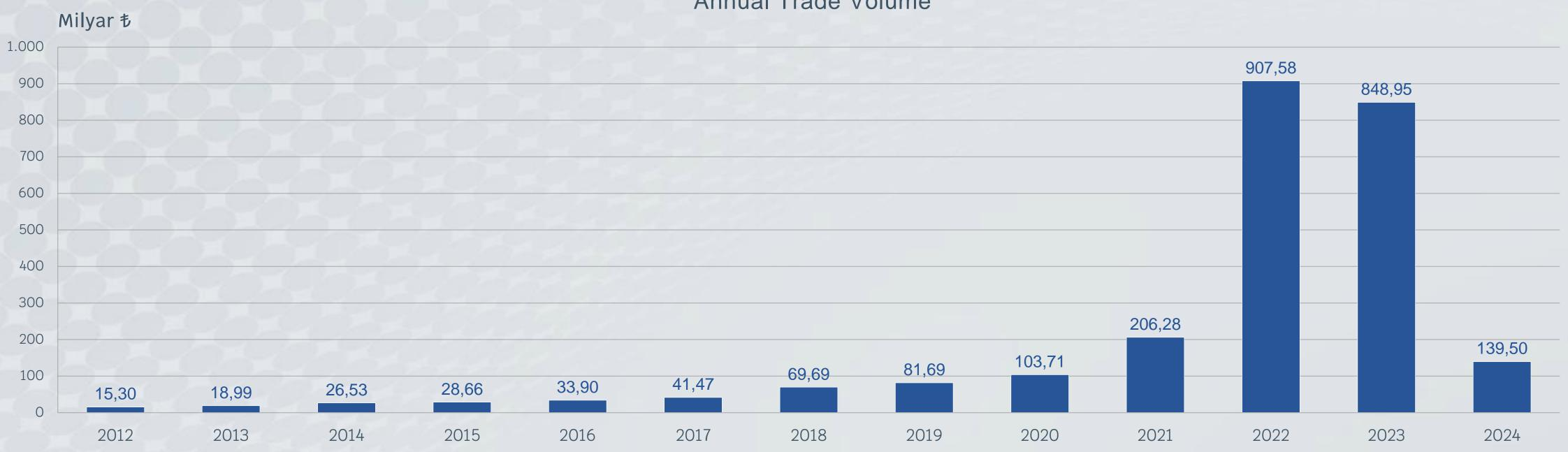




EPIAS



## DAY AHEAD MARKET (DAM)



### Number of Participants Submitting Offers

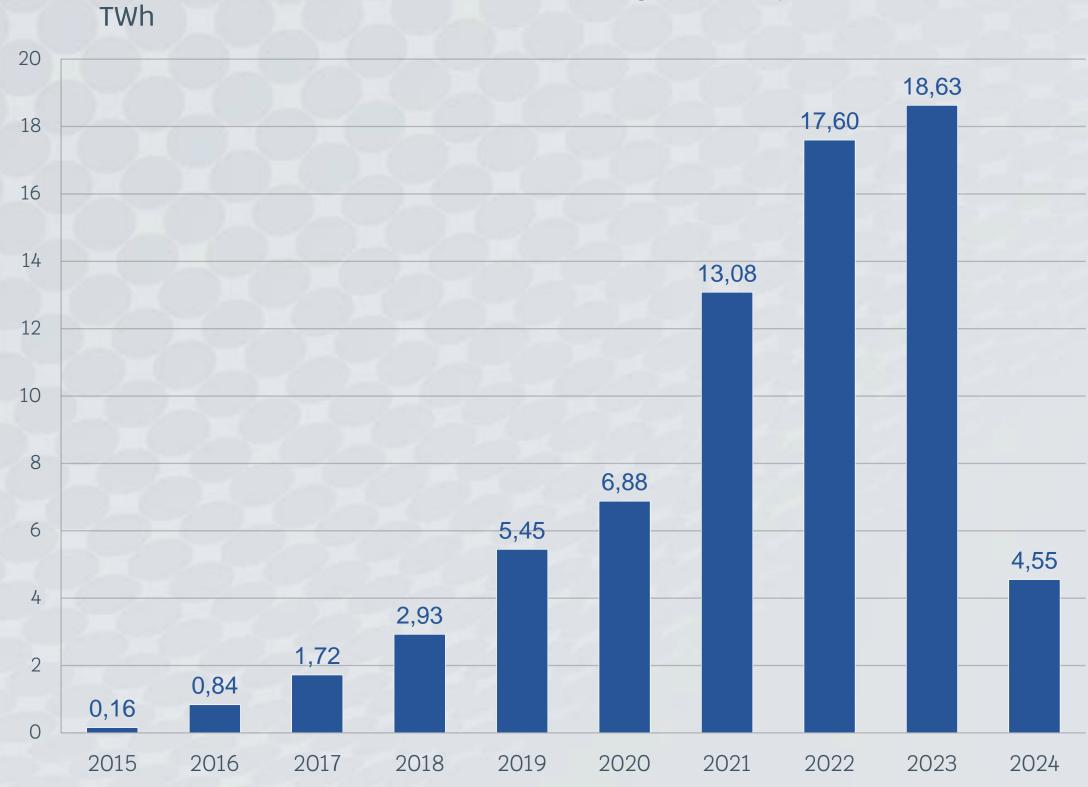
January	February	March	April	Мау	June	July	August	September	October	November	December
1.035	1.029	1.022	1.029	1.046	1.065	1.048	1.038	1030	1.016	1.025	1.034



Annual Trade Volume



### Annual Matching Quantity



EPIAS

## INTRADAY MARKET (IDM)



### ANNUAL MARKET QUANTITY DISTRIBUTION

%0,01 Power Futures Market

%2,28 Balancing Power Market


%4,00

Intra Day Market

%40,68 Day Ahead Market

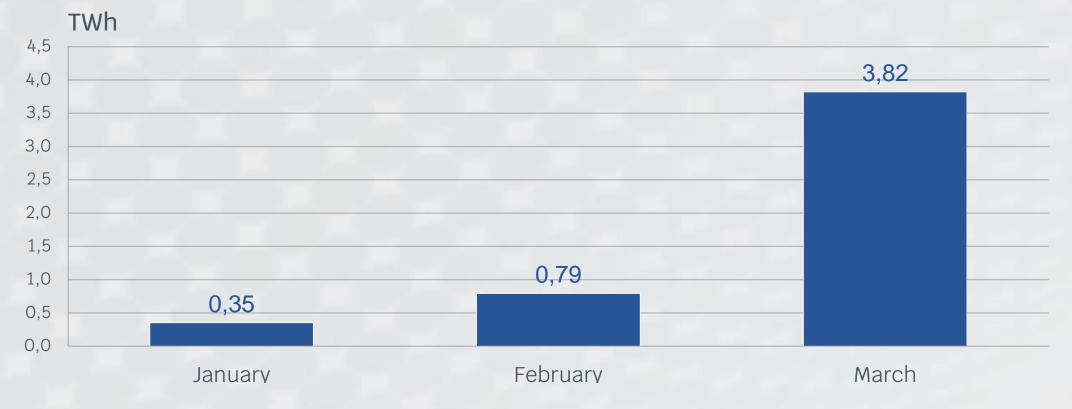


%53,04 Bilateral Agreements

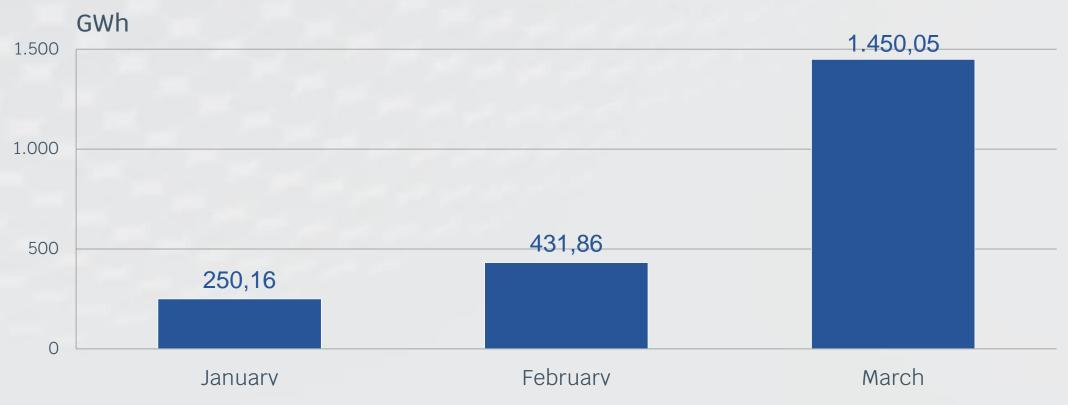


### RENEWABLE ENERGY GUARANTEES OF ORIGIN MARKET 2024

### AMOUNT OF ISSUED CERTIFICATES

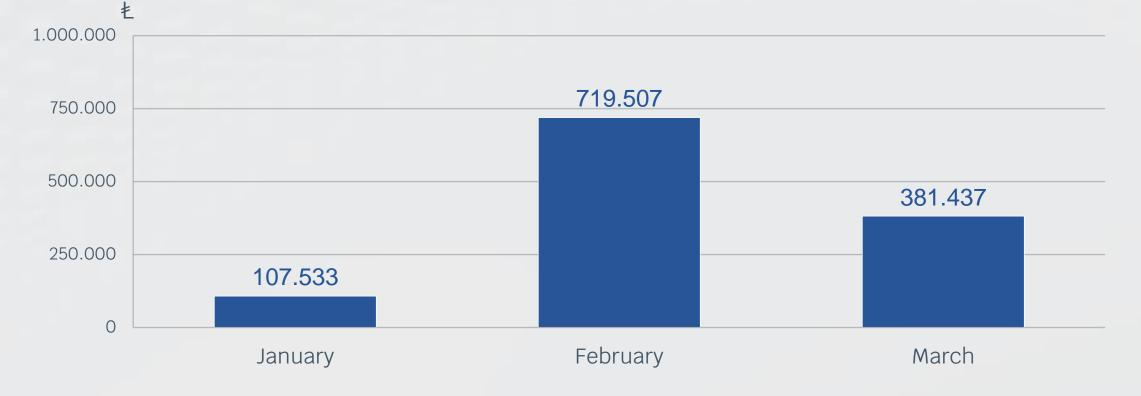


### CERTIFICATE CANCELLATION AMOUNT






### MARKET FINANCIAL TRADING VOLUME



### AMOUNT OF BILATERAL AGREEMENT







## TRANSPARENCY PLATFORM



EPIAS

seffaflik.epias.com.tr

DATA CATEGORY	
Power Markets	58
Power Generation	6
Power Consumption	15
RESS	16
Market Reports	20
Power Transmission	10
Gas Transmission	13
SGM	26
GFM	6
Dams	8
Market Message System	1
TOTAL	179





## INTERNATIONAL COOPERATION







WORLD TO ENERGY COUNCIL



### TÜRKİYE



## TRANSLATION of 35 ELECTRICITY and NATURAL GAS MARKETS LEGISLATION

Electricity and Natural Gas Markets Legislation were translated to English in line with the Energy and Mining Strategy of the Ministry of Energy and Natural Resources. These translations kept up-to-date.



EPIAS

https://www.epias.com.tr/en/law-2/



**Click Here** 







Maslak Mh. Taşyoncası Sk. No:1/F F2 Blok 34485 Sarıyer - İstanbul / TÜRKİYE

T: +90 212 264 15 70 F: +90 212 269 01 12





epiastr

www.epias.com.tr